#### DELAWARE COMPENSATION RATING BUREAU, INC.

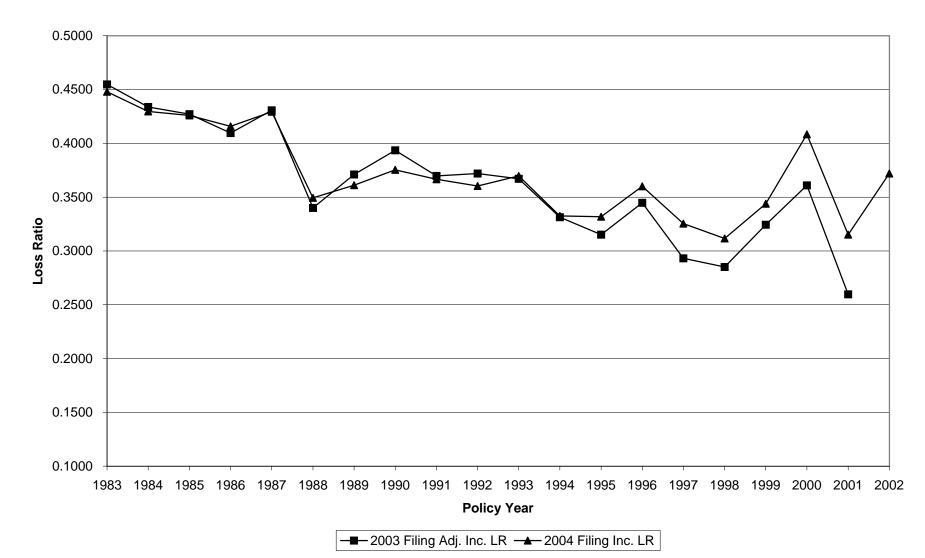
#### Comparisons of 2003 and 2004 Filing Estimates of Ultimate Loss

This exhibit shows graphs which compare ultimate loss estimates derived in support of the 2003 DCRB filing with the ultimate loss estimates produced in preparing the 2004 filing. In each case, the ratios represent a projection of ultimate <u>unlimited</u> losses.

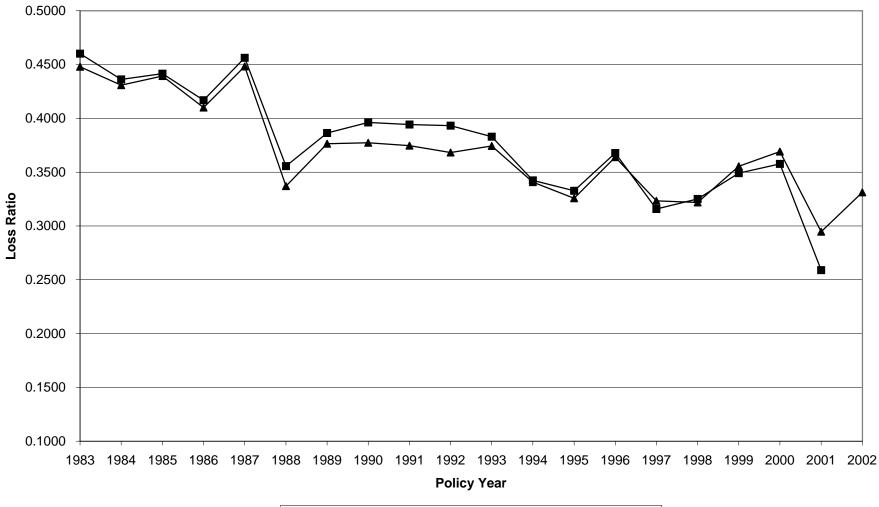
Comparisons are shown separately for indemnity loss (pages 1 through 3) and medical loss (pages 4 through 6).

Comparisons are provided for three selected loss development methods: incurred loss development (pages 1 and 4), paid-to-20<sup>th</sup> development (pages 2 and 5) and the average of paid and incurred development (pages 3 and 6).

The 2003 filing estimated loss ratios shown in this exhibit have been adjusted for the combined effects of the approved December 1, 2003 residual market rate change, the difference between the July 1, 2003 and July 1, 2004 benefit levels and the difference in estimated loss adjustment expense provisions between the 2003 and 2004 filings. Thus, the adjusted 2003 filing estimates as shown are consistent with those in the 2004 filing for the same policy year(s). The observed differences are attributable only to differences in the underlying loss experience data used in the preparation of these respective filings.



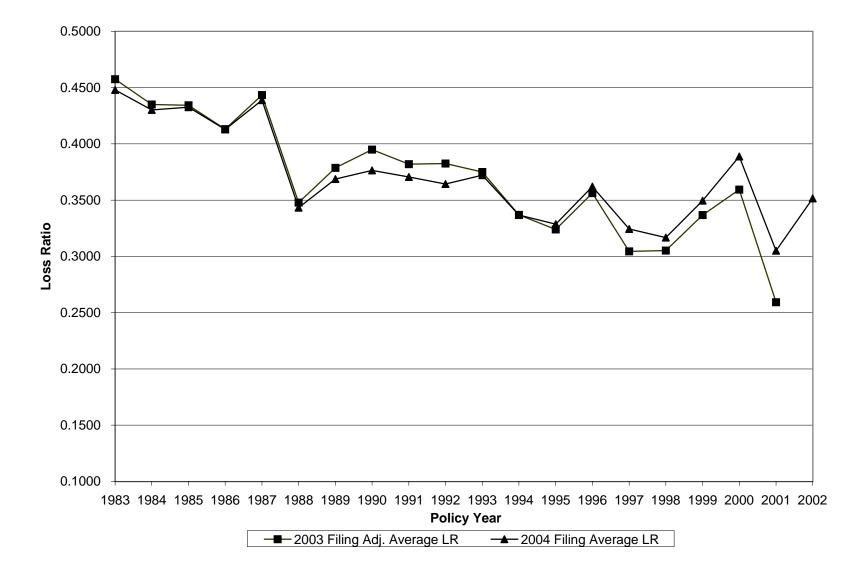
## Delaware Compensation Rating Bureau, Inc. 2003 Adjusted vs. 2004 Loss Ratios - INDEMNITY INCURRED



# Delaware Compensation Rating Bureau, Inc. 2003 Adjusted vs. 2004 Loss Ratios - INDEMNITY PD.-20TH

-■- 2003 Filing Adj. Pd.-20th LR -▲- 2004 Filing Pd -20th LR

## DELAWARE COMPENSATION RATING BUREAU, INC. 2003 Adjusted vs. 2004 Loss Ratios - INDEMNITY AVERAGE

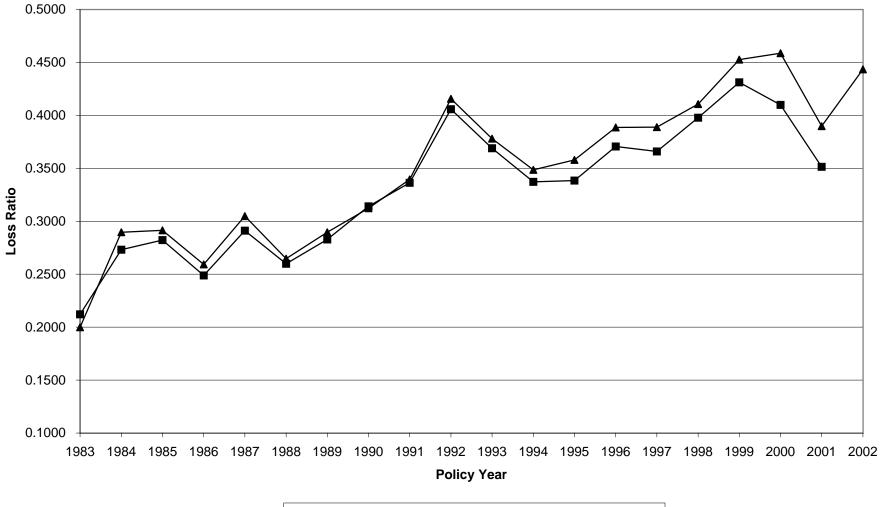


# 0.7000 0.6000 0.5000 Loss Ratio 0.4000 0.3000 0.2000 0.1000 1983 1984 1985 1986 1987 1988 1989 1990 1991 1992 1993 1994 1995 1996 1997 1998 1999 2000 2001 2002 **Policy Year**

# Delaware Compensation Rating Bureau, Inc. 2003 Adjusted vs. 2004 Loss Ratios - MEDICAL INCURRED

■ 2003 Filing Adj. Inc. LR → 2004 Filing Inc. LR

## Delaware Compensaton Rating Bureau, Inc. 2003 Adjusted vs. 2004 Loss Ratios - MEDICAL PD.-20TH



- 2003 Filing Adj. Pd.-20th LR → 2004 Filing Pd -20th LR

#### DELAWARE COMPENSATION RATING BUREAU, INC. 2003 Adjusted vs. 2004 Loss Ratios - MEDICAL AVERAGE

